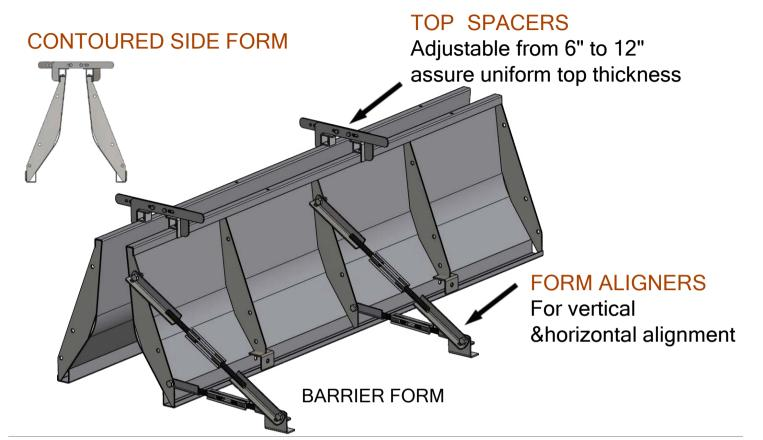




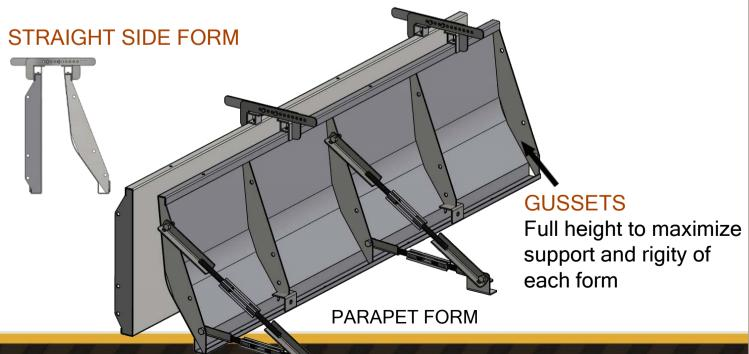
BARRIER & PARAPET FORMS



TYPICAL DOUBLE CONTOUR SET-UP



TYPICAL SINGLE CONTOUR SET-UP



HARDWARE

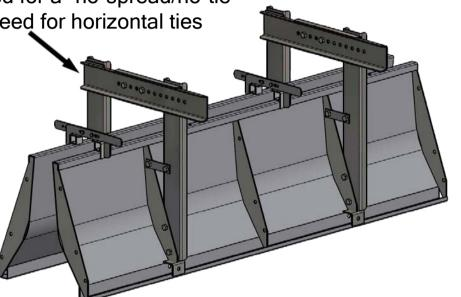
MOMENT ARMS

Easily adapt from a double contour set-up to a single contour set-up with a straight back

* arms can be engineered for a "no-spread/no-tie" system eliminating the need for horizontal ties

COIL BOLTS & NUTS

Quickly attach moment arms to the gussets and provide accurate end alignment



GENERAL FORM PROFILES

